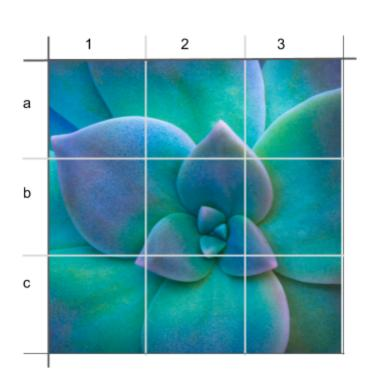
### **Grid Drawing Prep**

Use the grid enlargement method to draw the following image.

Start with a basic outline, then apply what you know about color.



Record the colors you will use/mix:

Saturate (Pure Color(s))

Shade (Dark Color(s)) Color + Compliment/Black or Brown


Name:	

Period:\_\_\_\_\_

## **Grid Drawing Prep**

Use the grid enlargement method to draw the following image.

Start with a basic outline then apply what you know about color.



	1	2	3	
a				
b				
С				

Record the colors you will use/mix:


Saturate (Pure Color(s))

Shade (Dark Color(s)) Color + Compliment/ Black or Brown

### **Grid Drawing Prep**

Use the grid enlargement method to draw the following image.

Start with a basic outline then apply what you know about color.



	1	2	3	
а				
b				-
С				


Record the colors you will use/mix:

Saturate (Pure Color(s))

# **Grid Drawing Prep**

Use the grid enlargement method to draw the following image.

Start with a basic outline then apply what you know about color.



		_	
а			
b			-
С			

Record the colors you will use/mix:

Saturate (Pure Color(s))

Name:			
mame'			
i tuiii Ci			

#### **Make Your Own Colored Pencil Drawing Prep**

Make a copy of this worksheet, double click on the small grid below, paste a photo of your choice, crop and scale it then set it behind the grid.

Start with a basic outline then apply what you know about color.

	1	2	3
а			
b			
С			

	1	2	3	
а				
b				
С				

Record the colors you will use/mix:

Saturate (Pure Color(s))